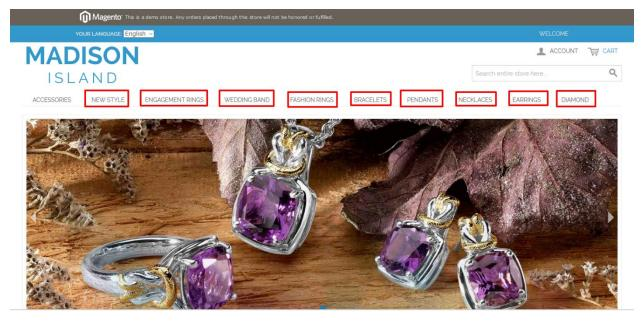

Overnight Mountings Web Solutions:

I-Frame Links

1. Our I-Frame link is set to appear under your websites, then any customer that click the link would instantly access all of Overnight styles – without ever leaving your site. Please go to our sample site to see how it works. <u>https://iframesamplesite.ovnight.com/</u>



- 2. Only registered customers can use I-Frame Links.
- 3. Login at http://www.OvernightMountings.com/customer/account/login/



NFW

4. Click on My Account link in top navigation section.

5. Click on Account information to go to configuration page.

		Logout My Account	Checkout	Cart (1) : \$3,516.20	(888) 731 - 1111	Search Style #, Keywords,	etc. Q
	VELRY W	EB SPECIALS BEST SELLE	R NEW STYLES	SAMPLE PROGRAMS	SEARCH BY STONE	CUSTOM CRAFTED W	/EB SOLUTIONS DIGITAL LIBRARY
ENGAGEMENT	RINGS WEDDING BANDS FASHION	RINGS BRACELETS	PENDANTS	NECKLACES E	Arrings coutur	e collections	DIAMONDS
MY ACCOUNT ACCOUNT DASHBOARD CONTACT INFORMATION SECURITY & PASSWORD MY MARKUPS	Jewelry Iframe Settings Click here for I-Frame settings ENGLE JEWELRY FRAME CART No SITE BASE URL FOR JEWELRY IFRAME						
MY I-FRAME SETTINGS MY ADDRESSES MY ORDERS CHECK ORDER STATUS	IFRAME MARKUP %: * (Blank = Triple Key) Certified Lab Grown Diamond I	100 = No mar	markup must be betw kup, 150 = 50%, 200 =	een 100 and 999. - 2x, 250 = 2.5x, 300 = 5	3x etc.		
MY ACCOUNT BALANCE	ENABLE LAB GROWN DIAMOND IFRAME CAN No SITE BASE URL FOR LAB GROWN DIAMOND	RT					
I-FRAME LINKS CUSTOM DOWNLOAD PRESET CATEGORY & MY DOWNLOADS	IFRAME MARKUP %: * (Blank = Triple Key) GIA Certified Diamond Iframe S	100 = No mar		must be between 100 ; : 2x, 250 = 2.5x, 300 = <			Happy to help! +

6. Once you are in configuration page there are 5 configuration which are compulsory which you need to set.

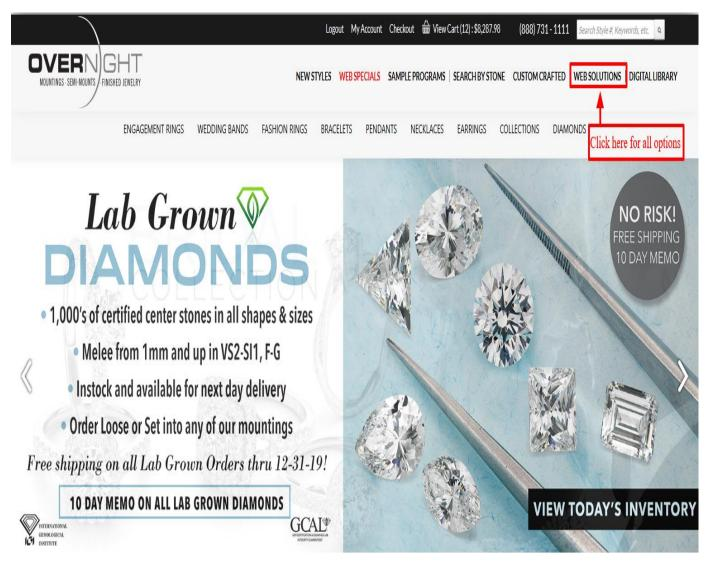
- **Days Add to Overnight Delivery Days:** Add more days to overnight delivery days e.g:- if overnight delivery days is 7 and if you have mention 10 then it will show 17 days to delivery.
- Using Iframe: Set to YES if you want to use it and NO if not
- **Enable Jewelry iframe cart:** Set to YES if you want to have cart functionality and NO if not
- Site Base URL For Iframe : Add URL where we will redirect once customer click Add to cart button on our iframe. For example if you mention https://www.yourwebsiteurl.com/iframe.php then we will redirect customer to this URL once they click add to cart. And you need to create add to cart concept on your website based on the platform or programming language of your website. Keep in mind that we will just send parameter to this page and you can get this parameter using GET method (a programming method).
- Jewelry iframe markup: Add Markup according to you needs. For example you mention 20 then the price displayed on iframe will have 20% markup on the original price from overnight price.
- Enable Diamond iframe cart: Set to YES if you want Diamond iframe
- Site Base URL For Diamond: Add your URL where we will redirect once customer click Add to cart button on our iframe For example if you mention https://www.yourwebsiteurl.com/iframe.php then we will redirect customer to this URL once they click add to cart. And you need to create add to cart concept on your website based on the platform or programming language of your website.
- **Diamond iframe markup:** Add Markup according to you needs. For example you mention 20 then the price displayed on iframe will have 20% markup on the original price from overnight price.

Note: Once above configuration is done follow below steps to get the iframe code to paste into your site.

7. You can also click "My Account" on top of the page to access the left navigation panel directly for all our B2B2C solutions

$\overline{)}$			Logout	My Account	Checkout 🛱 Vie	ew Cart (1) : \$3,516.2	20 (888) 73	31-1111 Se	arch Style #, Keywords,	etc. a
	GHT Finished jewelry		WEB SPECIA	LS BEST SELLE	R NEW STYLES	SAMPLE PROGRA	AMS SEARCH B	Y STONE CUS	STOM CRAFTED W	VEB SOLUTIONS DIGITAL LIBRARY
ENGA	GEMENT RING	GS WEDDING BANDS	FASHION RINGS	BRACELETS	PENDANTS	NECKLACES	EARRINGS	COUTURE	COLLECTIONS	DIAMONDS
MY ACCOUNT		I-FRAME LIN General Setup	IKS							
CONTACT INFORMATION		Overnight has created 11 "I-Fr Engagement ring I-Frame and s Overnight engagement ring sty	ets the link to appear un	der their web-site	as Engagement Rin	gs, then any consume	er that clicked on "	Engagement Rin	gs" on your Website w	
MY MARKUPS MY I-FRAME SETTINGS	Click	All subcategories within engag diamond qualities. Once a cons c on i-frame links solution - FRAME IS DESIGNED FOR T	umer chooses an item in	a desired metal ar	nd diamond quality	- the retail ieweler w	ould have full cont	rol of when and i	f to place that order w	.
MY ADDRESSES MY ORDERS		CLICK HERE FOR THE SETUP Please follow this 3 step proce	<u>GUIDE</u>							
CHECK ORDER STATUS		Step 1) Create an I-Frame tag of Step 2) Copy the below any on iframe code shown below	e url into the I-Frame < sri	c> attribute;		our customer ID				
INVOICES AND CREDITS				vidth="320" heig r.js"> <s< th=""><th>ght="240">script type="text/j</th><th>ie> <script type="te
avascript">// <![CD</th><th>ext/javascript" sr)ATA[jQuery('ifra</th><th>c="https://cdnjs ame#ifrm').on('le</th><th>oad', function</th><th></th></tr><tr><th>CUSTOM DOWNLOAD PRESET CATEGORY & MY DOWNLOADS</th><th></th><th>or click <u>GENERATE COD</u> Step 3) Set a navigation link on</th><th><u>E</u> on each link to gener</th><th>ate the code for i</th><th></th><th></th><th>necalculation (Mic</th><th>urou - 118A []],[]</th><th>,л II, Ластин,</th><th>Happy to help! +</th></tr></tbody></table></script></th></s<>	ght="240">script type="text/j	ie> <script type="te
avascript">// <![CD</th><th>ext/javascript" sr)ATA[jQuery('ifra</th><th>c="https://cdnjs ame#ifrm').on('le</th><th>oad', function</th><th></th></tr><tr><th>CUSTOM DOWNLOAD PRESET CATEGORY & MY DOWNLOADS</th><th></th><th>or click <u>GENERATE COD</u> Step 3) Set a navigation link on</th><th><u>E</u> on each link to gener</th><th>ate the code for i</th><th></th><th></th><th>necalculation (Mic</th><th>urou - 118A []],[]</th><th>,л II, Ластин,</th><th>Happy to help! +</th></tr></tbody></table></script>				

8. Click on the "Web Solutions" link in the main navigation section.





9. Once you're on the "Web Solutions" landing page, Go to "I-Frame solution" section and click on button start now.

\int	Logout My Account C	Checkout View Car	rt (1) : \$3,516.20 (888) 731 - 1111 Searc	ch Style #, Keywords, etc.	٩	
OVERN GHT	SPECIALS BEST SELLE	R NEW STYLES SAM	MPLE PROGRAMS SEARC	H BY STONE CUSTO	DM CRAFTED WEB	SOLUTIONS DIGITAL LIBRARY	
ENGAGEMENT RINGS WEDDING BANDS FASHION RI	NGS BRACELETS	PENDANTS NE	IECKLACES EARRINGS	COUTURE	COLLECTIONS	DIAMONDS	
LFRAME SOLUTION For customers with web developer or IT person with some profe web developing experience, Overnight has created jewlery and o iframes that our retailers can use to easily and quickly "plug in" to existing website under any desired categories. Products will app "Frame" within our customer's existing web site. Basically, retails a iframe link such as "Engagement Rings" on their website, when consumer that clicked on Engagement Rings on your websites, ai will link all of our engagement rings as well as its subcategories in to customer's website, giving the consumers ability to access all products while staying on the retailers website. Dynamic pricing available for all the items with this solution. Retailers can set the markups & seamlessly integrate iframe's add to cart with their on shopping cart. Consumers can change metal, color, diamond qua size and have it price out instantly at current metal markets. Ret would have full control of when and if to place that order with Or Click here to go our sample site, then click engagement ing to se our iframe function within a website.	liamond o their ear as ear s irs insert any ni-frame nstantly of our is is ir own wn lity or ity or	k on start now butt	DOWNLOA This option for for th website and would I existing site. Our cu instantly or customi cateogries that may technical support or site. This option pro an excel data spreed you can unzip all file universal "csv" file fic customer is using. D	he customers who alr like to download imag stomers have the abi ize your download by rsuit your specific nee n your end to upload wides a self-containee dsheet, as well as imag es to your computer; to or further integratior lownload products fil	ready have an establis ges and breakdowns for lity to grab preset catur choosing any cateogr eds. This option requir all of the info and image d package zip file that ges of your selected ca the excel file can be sa with whatever techn es will be saved under nloads" for archiving p	or their egories ry or sub res some ge to your consists of ategory, aved as hology the r "My	+

10. Look below for the landing page for I-Frame Links. All main category links are listed here. You can use any category URL for your I-Frame

		Logout	My Account	Checkout 📾 Vie	w Cart (1) : \$3,516.2	20 (888) 73	31 - 1111 Se	arch Style #, Keywords,	etc. a	
		WEB SPEC	IALS BEST SELL	ER NEW STYLES	SAMPLE PROG	RAMS SEARCH	BY STONE CU	JSTOM CRAFTED N	WEB SOLUTIONS D	IGITAL LIBRARY
ENGAGEMENT	WEDDING BANDS	FASHION RINGS	BRACELETS	PENDANTS	NECKLACES	EARRINGS	COUTURE	COLLECTIONS	DIAMONDS	
ACCOUNT ACCOUNT	I-FRAME LIN General Setup	IKS								
CONTACT INFORMATION SECURITY & PASSWORD MY MARKUPS	Overnight has created 11 "I-Fra Engagement ring I-Frame and s engagement ring styles – witho	ets the link to appear und ut ever leaving the retaile	der their web-site a er's site! <mark>Click here</mark>	s Engagement Rings	, then any consume site, then click Eng	er that clicked on "E agement Ring to se	ingagement Ring how our I-Fram	s" on your Website wo the function within a we	ould instantly access all obsite.	of Overnight

I-FRAME IS DESIGNED FOR THOSE COMPANIES WHO HAVE WEB DEVELOPER OR IT PERSON WITH SOME PROFESSIONAL WEB DEVELOPING EXPERIENCE.

CLICK HERE FOR THE SETUP GUIDE

Please follow this 3 step process to install any or all of these I-Frame solutions into your website:

Step 1) Create an I-Frame tag on an empty page within your existing website;

Step 2) Copy the below any one url into the I-Frame <src> attribute; iframe code shown below, url link in red; copy & paste code and replace R99999 with your customer ID

GENERATE CODE

or click GENERATE CODE on each link to generate the code for immediate copying & pasting.

Step 3) Set a navigation link on your website into the IFrame page.

Click here to see full resolution demo on a customers iframe

CERTIFIED LAB GROWN DIAMOND FEED LAB Grown Diamond Feed (Over 10,000 diamonds for your custo ners to choose from)





Use this code to embed diamond feed to your site: Certified Lab Grown Diamonds

http://iframes.ovnight.com/?customerid=R57581

Additional Iframe Category links

All Categories	GENERATE CODE
https://iframe.ovnight.com/engagement-rings?customerid=R57581	
Engagement Rings	GENERATE CODE
http://iframes.ovnight.com/engagement-rings/halo?customerid=R57581	
Wedding Bands	GENERATE CODE
http://iframes.ovnight.com/wedding-bands/prong-set?customerid=R57581	
Fashion Rings	GENERATE CODE
http://iframes.ovnight.com/fashion-rings/gents-rings?customerid=R57581	
Bracelets	GENERATE CODE
http://iframes.ovnight.com/bracelets/in-line?customerid=R57581	
Pendants	GENERATE CODE
http://iframes.ovnight.com/pendants/halo?customerid=R57581	
Necklaces	GENERATE CODE
http://iframes.ovnight.com/necklaces/graduating-necklaces?customerid=R67581	
Diamonds	GENERATE CODE
https://www.overnightmountings.com/iframe-lab-certified?customerid=R57581	

Earrings http://ifi GENERATE CODE earrings/halo?customerid=R57581 Couture http://ifi GENERATE CODE ght.com/couture/rings?customerid=R57581

EXPERIENCE OVERNIGHT

360° ROTATING TECHNOLOGY DOWNLOAD ALL DIGITAL FILES SOLUTIONS TO YOUR WEBSITES CUSTOM DESIGN RINGS SAMPLE PROGRAMS WEB SPECIALS TECHNICAL SUPPORT NEW STYLES BEST SELLER

QUICK LINKS ENGAGEMENT RINGS BRACELETS & BANGLES COUTURE COLLECTION STACKABLE RINGS MEN'S WEDDING BANDS LAB GROWN DIAMONDS CUSTOM CRAFTED

QUICK ORDER

ABOUT OVERNIGHT WHY OVERNIGHT OUR SERVICES CASTINGS NATURAL DIAMOND GUARANTEE MARKETING DOWNLOAD LINKS SHOW SCHEDULE CONTACT US

CATALOGS WE WILL BE HAPPY TO SHIP YOU A FULL SET OF CURRENT CATALOGS FOR FREE!

POLICIES PRIVACY POLICY TERMS OF USE DISCLAIMER

MARKET PRICES

GOLD: \$1862.00 👔 PLATINUM: \$1044.00 🛊 SILVER: \$25.00 🛊

11. Jewelry Iframe

Once you are done with the iframe links below are the details of the Parameters you will get. With the help of GET method (programming method) you will get below Parameters on the URL or Page which you have specified in **Site Base URL For Iframe** on point 6 and with the help of this parameter you need to create the add to cart concept based on your website platform or the programming language you are using for your website. So when customer click add to cart button from the iframe we will direct customer to the page or the URL you have mention in **Site Base URL For Iframe** under your account. Keep in mind that we are just providing details of the item with pricing and you need to create add to cart or adding item to cart concept based on your website platform or programming language of your website.

- stylenumber
- itemname
- imagevalue (its image url to get image of item)
- level
- metaltype
- metalcolor
- quality
- sizevalue
- fingersize
- finalpricing

Note: Please use exact words to get parameters values. Given below is sample how you get parameters for php programming language

- ✓ \$stylenumber = \$_GET['stylenumber'];
- \checkmark \$level = \$_GET['level'];
- ✓ \$quality = \$_GET['quality'];

12 .Lab Grown Certified Diamond

If you are using Diamond iframe then below is the way to get the diamond information

You will get two parameters when customer click on add to cart in diamond iframe page and keep in mind we will redirect to the url which is specified in **Site Base url For Diamond**

- lotNumber
- customerID

Once you get above parameter use API call with below parameters

- custid = customerID (this should be same as Above ID)
- lotnumber = lotNumber (this should be same as Above lot number)
- type = xml
- action=diamonddata
- Below is the URL for API call.

https://www.overnightmountings.com/iframeApi/datavalue.php

13. GIA Certified Natural Mined Diamond

If you are using GIA Certified Natural Mined Diamond iframe then below is the way to get the diamond information

You will get two parameters when customer click on add to cart in diamond iframe page and keep in mind we will redirect to the url which is specified in **Site Base url For GIA Certified Diamond**

- lotNumber
- customerID

Once you get above parameter use API call with below parameters

- custid = customerID (this should be same as Above ID)
- lotnumber = lotNumber (this should be same as Above lot number)
- type = xml
- action=diamonddata
- Below is the URL for API call.

https://www.overnightmountings.com/iframeApi/giadiamond.php

Note: All operating systems and web applications are different and if you are not familiar with adding links or i-Frames to your website, this step will require some technical support on your end.